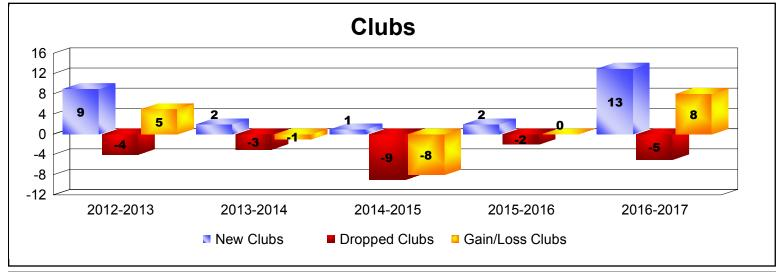
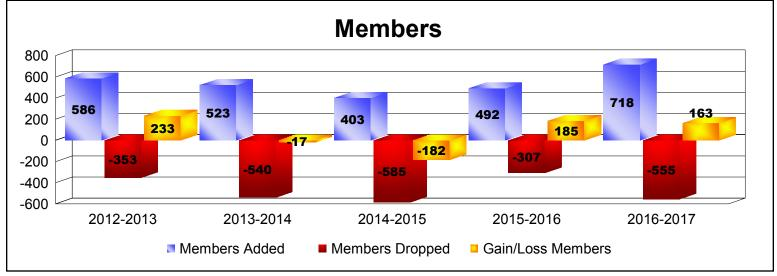
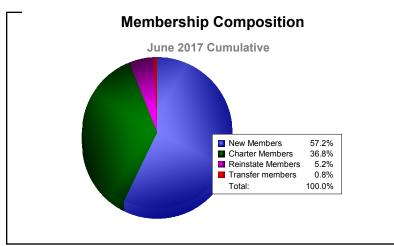
District 322 A

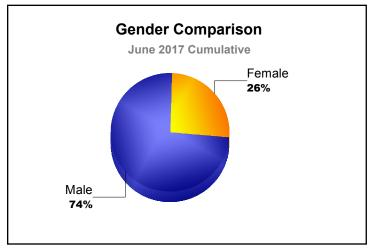
As of June 2017 Cumulative

Year	New Clubs	Dropped Clubs	Gain/ Loss Clubs	New Members	Charter Members	Reinstate Members	Transfer Members	Total Member Added	Total Members Dropped	Gain/ Loss Members
2012-2013	9	-4	5	338	222	21	5	586	-353	233
2013-2014	2	-3	-1	308	106	104	5	523	-540	-17
2014-2015	1	-9	-8	252	92	43	16	403	-585	-182
2015-2016	2	-2	0	388	48	29	27	492	-307	185
2016-2017	13	-5	8	411	264	37	6	718	-555	163
Average	5	-5	1	339	146	47	12	544	-468	76









MBR0065 Page 1 of 1 7/21/2017 12:50:18PM